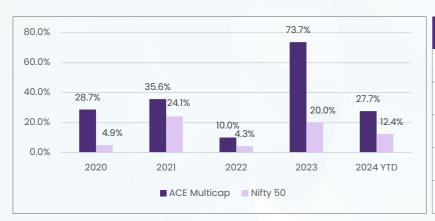




ACE Multicap

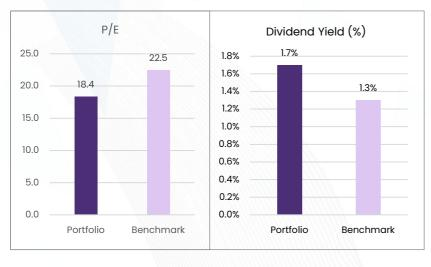
Strategy Inception Date: 23-Aug-2018

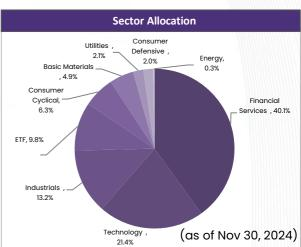
Benchmark: NIFTY 50TRI



Top 5 Holdings	ln%
Nippon India ETF Nifty 1D Rate Liquid BeES	9.8%
ICICI Bank Ltd	3.4%
Tech Mahindra Limited	3.2%
HDFC Bank Limited	3.0%
Zensar Technologies Limited	3.0%

TWRR Performance (as of Nov 30, 2024)	Last 1 Yr	Last 2 Yr	Last 3 Yr	Last 5 Yr	Since Inception* Annualized	Since Inception* Cumulative
Portfolio	43.65	47.09	36.90	33.83	23.28	271.70
Benchmark	21.27	14.69	13.76	16.22	13.74	124.22





Disclaimer: Past performance is not indicative of future performance and future results. Above portfolio performance are post fees and TWRR (Performance computed on pooled portfolio). The recommendations made by ACMIIL could be those that are based on its own research. Individual returns of Clients for a particular portfolio may vary significantly from the performance of the other portfolios. No claims may be made or entertained for any variances between the performance depictions and individual portfolio performance

Investments in securities market are subject to market risk, read all the related documents carefully before investing.

Performance data for Portfolio Manager and Investment Approach provided hereunder is not verified by any regulatory authority.

* Performance up to 1 Year is absolute and abov1 Year is TWRR

Registration Nos: BSE / NSE Single Regn No.: INZ000186336 | Merchant Banking: INM000010973 | DP Reg: IN-DP-CDSL-28-99 | DP ID-CDSL 12013200 | Research Analyst: INH000002483 | PMS: INP000005801

(e) Head Office Address: Pantomath Nucleus House, Saki-Vihar Road, Andheri (E), Mumbai 400 072. Maharashtra. India.

(c) Contact: 022-28583759 Email: pms@acm.co.in

Investment Banking | Asset Management | Stock Broking | Wealth Management | Institutional Equities | Fintech & Al