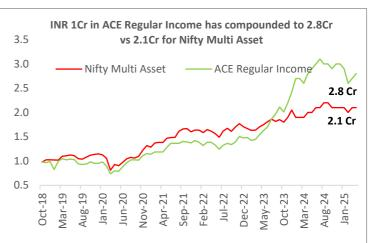
ACE Regular Income Factsheet - April 2025

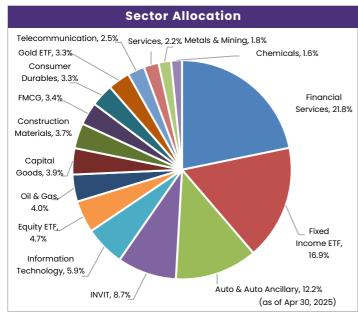
Strategy Inception Date: 04-Oct-2018

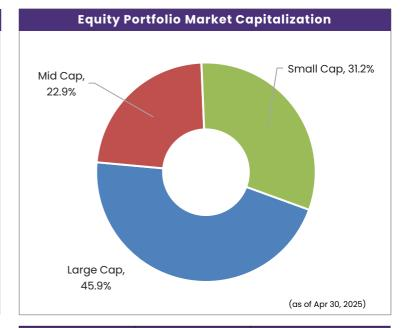


Financial year	ACE Regular Income	Nifty Multi Asset	Alpha over Nifty Multi Asset
FY2021	61.1%	43.0%	18.1%
FY2022	16.9%	15.1%	1.8%
FY2023	4.2%	1.1%	3.1%
FY2024	80.5%	23.6%	56.9%
FY2025	3.7%	7.5%	-4.4%
FY2026TD	4.2%	2.4%	1.8%



TWRR Performance (as of Apr 30, 2025)	1 M	3 M	6 M	1 Yr	3 Yr	5 Yr	Since Inception
Ace Regular Income	4.2%	-2.0%	-3.0%	1.7%	26.7%	28.7%	17.1%
Nifty Multi Asset	2.4%	2.2%	0.5%	7.8%	11.3%	15.7%	12.3%





Top 5 Holdings	%
Bharat Bond ETF - April 2033	8.0%
Powergrid Infrastructure Investment Trust	7.9%
Hero MotoCorp Ltd	4.7%
Mirae Asset S&P 500 Top 50 ETF	4.0%
Nippon India ETF Nifty 8-13 yr G-Sec Long Term	3.8%

Parameter	Portfolio	Nifty Multi Asset			
Standard Deviation	18.7%	9.2%			
Dividend Yield	1.2	1.3			
Beta	1.37	1.00			
Sharpe	0.57	0.63			

Standard Deviation, Beta, Sharpe based on since inception values. Dividend Yield based on TTM Values.

Disclaimer: All values are as of April 30 2025. Performance and risk metrics provided are based on equity holdings only. Top 5 Holdings is calculated after excluding the assets i.e.(liquidbees) held under systematic investment plans. All returns reported are TWRR and returns over 1 year are reported on an annualized basis. This document is provided for informational purposes and does not constitute an offer to sell or solicitation of an offer to buy securities or other instruments and may include information from third party sources which has not been independently verified. Any information contained in this document shall not be deemed to constitute as advice, an offer to sell/purchase or as an invitation or solicitation to do so. Past performance is not indicative of future returns. Investment markets and conditions can change rapidly. Asit C Mehta provides services strictly in accordance with the SEBI (Portfolio Managers) Regulations, 2020. Performance data of Portfolio Manager and that of Investment Approach provided hereunder is not verified by SEBI. Information contained herein is based on our assumptions and can be changed without prior intimation. It is not and may not be relied upon in any manner as legal, tax or investment advice. Please consult your advisors prior to taking any decision on the basis of this information. Investment in securities is risky and there is no assurance of returns or preservation of capital. Neither the firm, nor its directors, employees, agents or representatives shall be liable for any damages whether direct or indirect, incidental, special or consequential including lost capital, lost revenue or lost profits that may arise from or in connection with the use of this information. Recipients of this information should exercise due care and caution and if necessary, obtain the advice of other professionals prior to taking any decision on the basis of this information. This document is not for public distribution and has been furnished to you solely for your information. No part of this material may be copied, duplicated, or redistributed without prior written permission of Asit C Mehta

Investments in securities market are subject to market risk, read all the related documents carefully before investing.

Registration Nos: BSE / NSE Single Regn No.: INZ000186336 | Merchant Banking: INM000010973 | DP Reg: IN-DP-CDSL-28-99 | DP ID-CDSL 12013200 |

Research Analyst: INH000002483 | PMS: INP000005801

For any queries, reach us at: